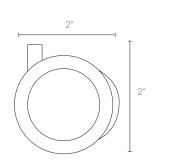
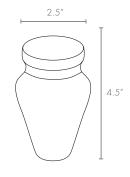
LEG MEASUREMENTS BENCHES & OTTOMANS



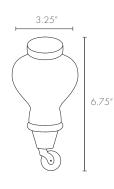




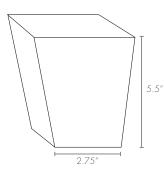
Caster Wheel*

Chest*

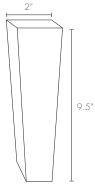
Wood Round*



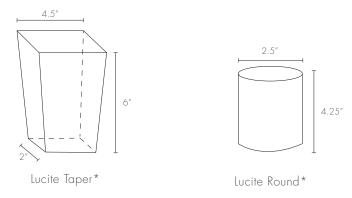
Wood Caster*



Wood Cube*



Wood Square*



* Felt-padded glides may add approximately .25" to leg height

EASTERN • ACCENTS[®] UPHOLSTERY WORKSHOP